

Single DOC150 Trap Tunnel

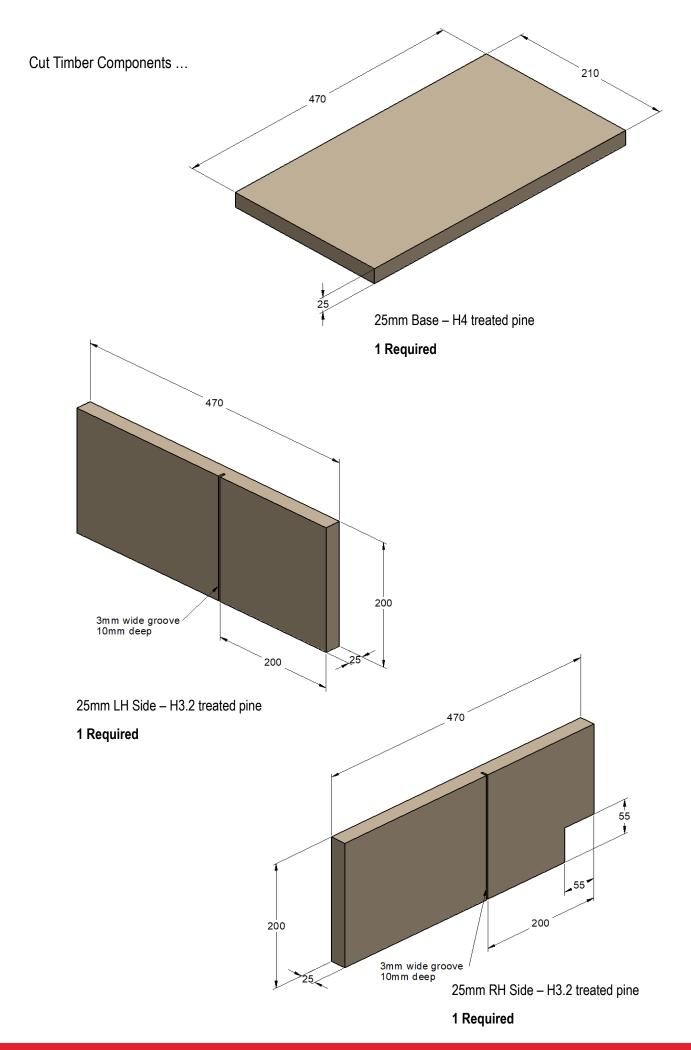
This document sets out construction detail for a DOC150 Trap Tunnel

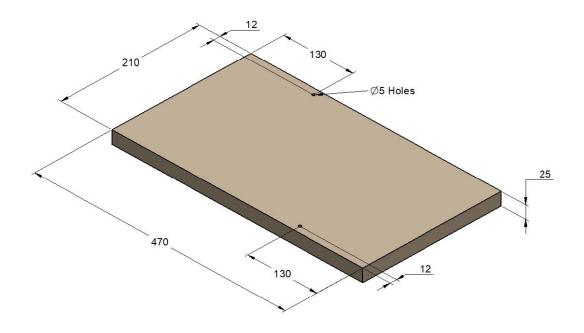
The supplied trap tunnel kit contains stainless components – which provide excellent longevity in NZ's largely coastal and semi-coastal environments.

This design has been field-proven to be reliable at excluding Weka & Kea breaking in to traps and getting injured.

Kit contents ...

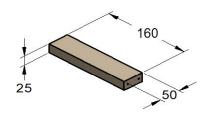
DOC150 SINGLE - HARDWARE		
PART ID	PART DESCRIPTION	QTY
Α	DOC150 END GRILL	2
В	DOC150 INTERNAL BAFFLE	1
С	TOP SCREW BRACKET	2
D	65 mm S/S SCREW	2
E	30 mm S/S PAN HEAD SCREW	16
F	75 mm S/S DECKING NAIL	18





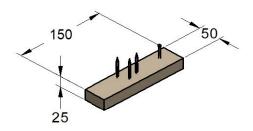
25mm Top - H3.2 treated pine or 24mm Marine Grade Plywood

1 Required



50x25mm Spacer - H3.2 treated pine

2 Required

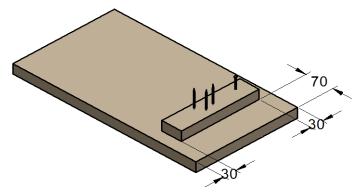


50x25mm Bait Block - H3.2 treated pine

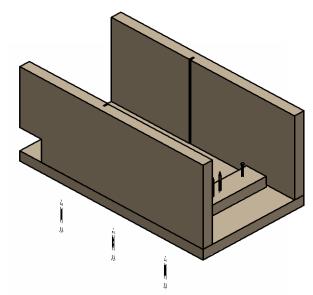
1 Required

Fitted with 3 nails facing up for holding bait & 1 nail for securing to the base

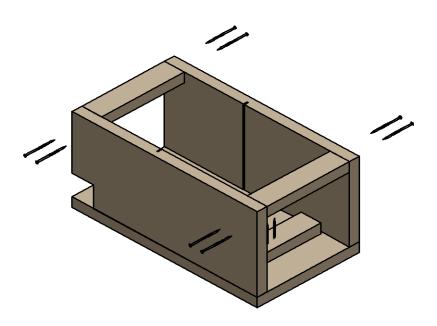
Assemble Components ...



1 - Nail Bait Block to the Base with a single Nail

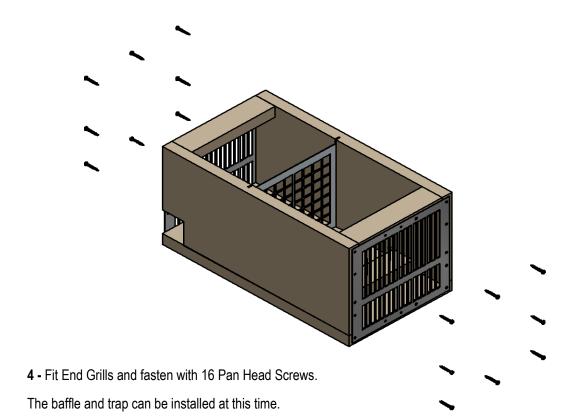


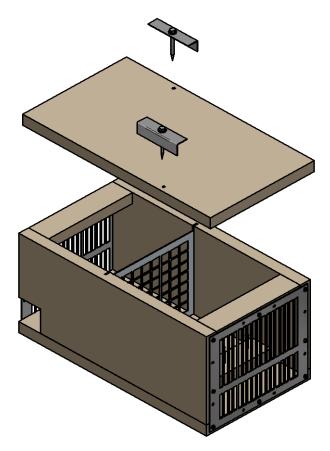
2 - Nail Base Assembly to LH & RH Sides with 6 Nails



3 - Nail Spacers in place with 8 Nails







5 - Fit Top using two Hex Screws and Brackets.